# Bond Election Spring 2022



# 30 Strategic Planning Meetings Fall 2019

### <u>Strategic Plan 2021 – 2026</u>

#### Student Focus

- Academic Growth
- Skills for Success

#### **Opportunities for Students**

- Birth to Age 5
- Address Social-Emotional Needs
- Instruction & Programming
- Career & Technical Education
- School Capacity & Configuration

#### <u>Opportunities</u>

- Birth to Age 5
- Address Social-Emotional Needs
- Instruction & Programming
- Career & Technical Education
- School Capacity & Configuration



<u>General Fund Budget</u> Salary, Employee Benefits, Gas, Water, Electric, Supplies...

<u>Capital Outlay Budget</u> Safety, Buses, HVAC, Maintenance, Roofing, Plumbing, Tile, Paint, Improvements...

#### Birth to Age 5

- We currently serve 200 3 & 4-year olds
- Average K class is 410
- So, 24% of 820
  3 & 4-year olds
  receiving Auburn Washburn early
  childhood services



**Increase Capacity** To 54% from 24% 6 at PC 2 at AE 2 at JS 2 at IH 2 at WE **Maintain FE Center** 6 at FE

#### Social-Emotional

Instruction & Programming

School Capacity & Configuration



#### Build a Second MS

Transition 6<sup>th</sup> grade to both middle schools New elementary space opportunities Two ideal-sized middle schools **Enhance Outdoor Education classrooms** Repurpose & update **WRMS** 

# Elementary Enrollment Impact

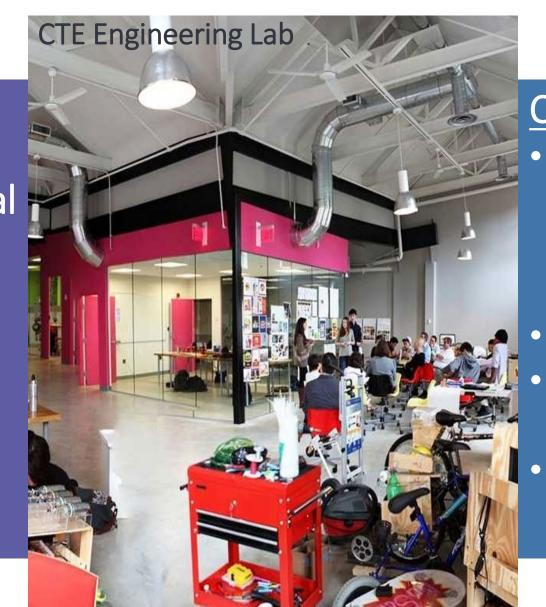
Elementary School	PreK – Grade 6	PreK – Grade 5	Classrooms Opened
Auburn	377	317	3
Farley	555	485	3
Indian Hills	505	429	4
Jay Shideler	525	442	4
Pauline Central*	371	275	6
Pauline South*	291	291	
Wanamaker	489	428	3
Average Enrollment	444	381	22 rooms opene <mark>d</mark>

## Middle School Enrollment Impact

Middle School	Grade 6	Grade 7	Grade 8	Total Students
WRMS		478	482	960
WRMS #1	236	239	241	716
WRMS #2	237	239	241	717
Total Enrollment	473	478	482	1,433

#### Career & Technical Education (CTE)

Instruction & Programming



#### CTE Center

Addition to WRHS on NW corner by main entrance off of Wanamaker Innovation focused Industry standard work spaces Repurpose spaces within WRHS

<u>Capital Outlay Budget</u> Safety, Buses, HVAC, Maintenance, Roofing, Plumbing, Tile, Paint, Improvements...


### <u>Tallgrass</u>

 Multipurpose room (storm shelter)



**WRHS** Additional Space & a Multi-Use Pool **Physical Education Special Education Athletic Practices** Competition pool w/ approved community access & partnership

Early Childhood Second MS CTE Center Multi-Use Pool Additional Space Storm Shelter Improvements Maintenance



# All Students

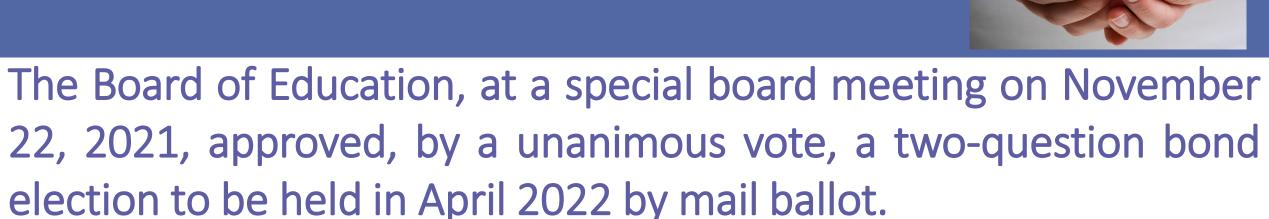
• Ages 3 – Grade 12

# All Schools

- Maintenance
- Improvements
- Additions
- Safety

#### "An Investment in Knowledge Pays the Best Interest."

- Benjamin Franklin



- <u>Question 1</u> on the mail ballot, with an estimated total cost for capital improvements not to exceed \$145 million, would include all projects listed on the previous slides except the multi-use community pool.
- <u>Question 2</u> on the mail ballot, with an estimated total cost for capital improvements not to exceed \$15 million, would include the multi-use community pool.



#### "An Investment in Knowledge Pays the Best Interest."

- Benjamin Franklin



#### **Financial Information**

From 2011 – 2015, USD437 average Mill Levy Rate: 53.783

From 2016 – 2021, USD437 average Mill Levy Rate: 50.443

→Mill Levy Decrease

3.340

#### On a home valued at \$200,000

→ The 3.340 mill levy decrease reduced monthly property taxes \$6.40

	Bond Amount	% of Total	Mill Levy	Property Taxes
Question 1	\$145,000,000	90.625%	7.207	\$13.81 per month
Question 2	\$15,000,000	9.375%	0.746	\$1.42 per month
Combined Tota	\$160,000,000	100%	7.953	\$15.23 per month



#### Farley Elementary

# Last Bond Election 2007

#### 60% Approval Rating

- Farley Elementary School
- Land for New Middle School
  Urish Road south of 29<sup>th</sup> Street (51 acres)
- Land for New High School
  - Auburn Road & 29<sup>th</sup> Street
- Capital Outlay ImprovementsEach school was touched



If you're waiting for the perfect time, you may be waiting forever.

### August, September, October, 2021

• Sharing information and collecting feedback

### November – December, 2021

- Finalize plans, Board vote, inform KSDE and SNCO Election Office
- January March, 2022
- Information shared with 25,894 registered voters

## April, 2022

• Mail ballot election held



If you're waiting for the perfect time, you may be waiting forever.

### If Bond Election Passes, Projects would be Staggered

- Some projects completed for 2024-25 school year
- Some projects completed for 2025-26 school year
- All projects completed for 2026-27 school year
  - Second middle school would open in August 2025
  - Mill levy would increase incrementally; not all at once

In total, we expect up to five years of construction.



# **Next Steps**

# **Please Share Feedback**

- Immediate feedback today
- Online survey sent to all staff and parents
- Phone survey

Board of Education approved to call a bond election on November 22, so:

- Remain Informed!
- Share Factual Information with Others!
- Most Importantly, VOTE!